# CONSILIO THE BESPOKE COLLECTION BY SPITFIRE HOMES



## CONSILIO

STRATFORD-UPON-AVON

A contemporary collection of individually designed residences within walking distance of the centre of Stratford-upon-Avon. These distinctive homes offer visually striking exteriors and sophisticated interiors adorned with premium brands, materials and finishes.

## DESIGNBY DEFINITION

This is Consilio; a portfolio of distinctive residences exclusive by design. Each home features striking architecture constructed from the finest materials, complemented by considered layouts and an interior specification enriched with an array of premium brands.





## Consilio

/verb/Latin

Design; to create with purpose and intent.



# DESIGNTHE PROPERTY OF THE PR





MY FAVOURITE ARCHITECT
IS FRANK LLOYD WRIGHT.
HE WAS VERY MUCH ABOUT
WORKING WITH SPACE AND
NATURAL LIGHT, WHILST
MAKING THE MOST OF THE
SURROUNDING ENVIRONMENT.



AARON TERRY
Roberts Limbrick Architects

We have applied these principles to the design of the homes at Consilio. Open-plan spaces with multiple glazed aspects bring natural light deep into the house. In some of the houses, vaulted ceilings to master bedrooms and landings exaggerate the feeling of space.

Large chimneys, with contemporary chimney caps create a striking exterior feature that is unusual for new builds in this part of the country.

How our customers are going to live also influences our designs. Glazed bi-fold and French doors bring the outside in during the warmer months: perfect for al fresco dining while being close to the kitchen. And, while the majority of the homes have open-plan living areas, we also recognise the requirement for separate living rooms, creating spaces where guests can be entertained away from the heat of the kitchen, where children can play, or a quiet place to retreat with a book.

# QUALITY FINISHES

Every aspect of The Bespoke Collection by Spitfire Homes is meticulously chosen to deliver a Signature Specification of premium brands, materials and finishes, which can be found within each home at Consilio.

Individually designed kitchens are unique to Spitfire, with bespoke feature staircases and contemporary Villeroy & Boch sanitaryware further conveying a sense of quality.

## SIGNATURE SPECIFICATION

## KITCHENS

Individually designed hand-crafted kitchens selected from a unique range created exclusively for Spitfire Homes.

- Contemporary handleless cabinet doors paired with Premium Silestone composite quartz worktops with upstand
- · Quartz splashback to hob area
- Neff integrated oven, combination microwave, touch-operated induction hob and extractor hood
- Integrated Zanussi dishwasher and fridge freezer
- Zanussi integrated washer dryer within properties without a utility room
- Ceramic floor tiling from Porcelanosa

## FINISHES & FEATURES

A meticulous attention to detail throughout each home is complemented by unique features and premium materials.

- Bespoke feature staircase with oak handrail, oversized oak newels and black gunmetal balusters to one to three bedroom properties. Glazed balusters to four and five bedroom properties
- Spitfire Homes signature skirting boards with seamless architrave detail
- Bespoke fitted wardrobes to master bedroom and bedroom two with mirrored sliding doors
- Oak finish internal doors with dual colour chrome and satin handles
- Porcelanosa ceramic floor tiling to kitchen, family area (where attached to kitchen), utility, cloakroom, bathroom and en suites where applicable
- · Glazed bi-fold doors where indicated on plans
- Class 1 flue with feature fireplace to the following properties: No's. 49, 50, 52, 53, 54, 55, 56, 57, 62, 63, 64, 65 and 70.

## SECURITY & WARRANTY

The combination of low maintenance, security features and a 10 year warranty all contribute to peace of mind.

- 2 year homeowner warranty from Spitfire Homes
- 10 year NHBC warranty
- Multipoint locking mechanisms to external doors

## BATHROOM, CLOAKROOM & EN SUITES

Contemporary and stylish bathrooms and en suites benefit from a selection of quality materials and sleek finishes.

- White contemporary Villeroy & Boch sanitaryware complemented by polished chrome Hansgrohe fittings
- · Under-sink vanity unit to cloakroom
- Cloakroom to feature half height Porcelanosa ceramic tiling to all walls with sanitaryware
- Bathroom and en suites benefit from full height Porcelanosa tiling to shower/bath area and half height tiling to walls with sanitaryware
- Bespoke mirrored over-sink vanity cabinet to bathroom and master en suite as shown on plans
- Chrome wall-mounted toilet roll holder to bathroom and en suites
- · Hansgrohe shower within main bathroom
- Raindance overhead shower, separate handset on riser rail and touch button control panel to shower cubicle within master en suite
- Shaver sockets and chrome heated towel rail to bathroom and en suites

## MEDIA & COMMUNICATIONS

Features for a modern and connected lifestyle.

- Integrated television system with Sky TV provision including aerial
- BT point to living room

## **ELECTRICAL & HEATING**


A range of features that combine comfort, convenience and low energy consumption.

- Underfloor heating throughout the ground floor thermostatically controlled radiators to subsequent floors (where applicable)
- Brushed steel sockets and switches where visible, white where hidden
- USB charging points to kitchen, living room, bedrooms and study (where applicable)
- LED downlighters to kitchen, family and dining areas (where attached to kitchen), hallway, landing, WC, bathroom and en suites

### EXTERNAL DETAIL

Exterior features, finishes and landscaping are designed to make each property as practical as it is visually stunning.

- Turfed garden areas with paved patios and pathways as shown on site plans
- · External waterproof socket and tap to rear of property
- Motion activated satin silver up and down lights to front and rear of property
- Electric car charging point
- Electrical socket, internal lighting and motion activated external lighting to garage. Remote-operated up-and-over style garage door (where applicable)
- Planting installed in line with approved planning landscape layout – planting within marketing material is indicative only



hansgrohe

PORCELANOSA





# BESPORE



Whether we are creating a chic contemporary townhouse, a characterful country home or a classic mansion, each home in The Bespoke Collection shares the Spitfire Signature; the unique qualities and characteristics that ensure that elements of your home are truly distinctive.

We do this by the careful selection of the external finishes and internal specification, sometimes to provide an architectural contrast or statement, and sometimes to create a home that is sympathetic to its surroundings.

For those clients who purchase early on in the construction process, there is also the opportunity to personalise your property with a choice of specification finishes and premium upgrades – all of which help to make your home as individual as you are.



## PHASE TWO

NOT FOR SALE ON THE OPEN MARKET

## MASTER PLAN

THE JAMES

NO. 44 3 BEDROOM HOUSE

THE HAMILTON

NO. 45 2 BEDROOM HOUSE

THE PALMER

NO'S. 48 & 71 3 BEDROOM HOUSE

THE LORIMER

NO'S. 49 & 70 3 BEDROOM HOUSE

THE NASH

NO. 61 3 BEDROOM HOUSE

THE GRIMSHAW

NO. 62 3 BEDROOM HOUSE

THE BENNETT

NO. 63 4 BEDROOM HOUSE THE HOLDEN

NO. 64 4 BEDROOM HOUSE

THE WOLTON

NO. 65 4 BEDROOM HOUSE

THE CLARKE

NO'S. 66 & 67 3 BEDROOM HOUSE

THE CARTWRIGHT

NO'S. 87 & 90 3 BEDROOM HOUSE

THE FAIRLIE

NO'S 88 & 89 3 BEDROOM HOUSE

THE NICHOLSON

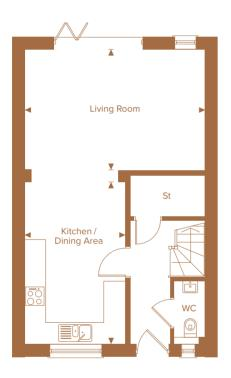
NO'S 93 & 94 3 BEDROOM HOUSE

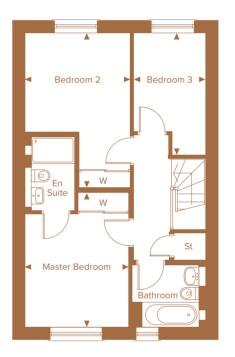






The complementary combination of rustic red brickwork and roof tiling ensures that The James is a property as uncompromising on visual appeal as it is on internal specification. This stunning property features a striking set of glazed bi-fold doors from the living room out to the garden.



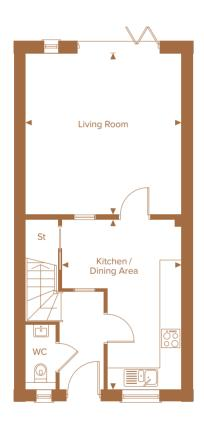


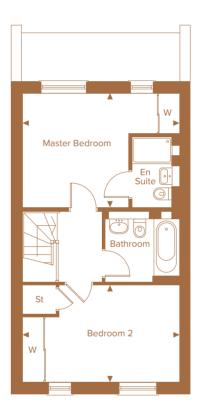
GROUND FLOOR		
Living Room	5.46m x 3.63m	17' 11" x 11' 11"
Kitchen/Dining Area	4.88m x 3.06m	16' 0" x 10' 0"

FIRST FLOOF	?	
Master Bedroom	4.05m x 3.15m	13' 3" x 10' 4"
Bedroom 2	4.66m x 3.19m	15' 3" x 10' 6"
Bedroom 3	3.68m x 2.17m	12' 1" x 7' 1"



Featuring light-filled social spaces achieved through the use of internal glazed panels and bi-fold doors, The Hamilton presents an ideal living situation. To the rear of the property sits an expansive living room with open views out onto the garden.





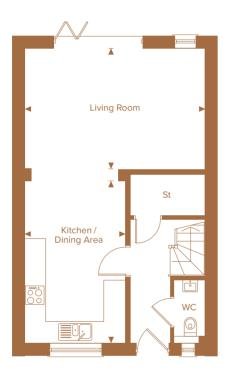
GROUND FLOOR		
Kitchen/Dining Area	5.09m x 3.59m	16' 8" x 11' 9"
Living Room	4 85m x 4 67m	15' 11" × 15' 4"

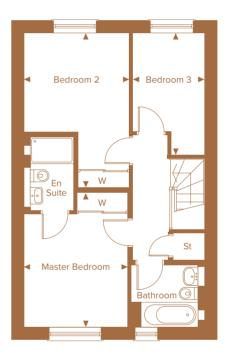
FIRST FLOOR		
Master Bedroom	4.67m x 3.41m	15' 4" x 11' 2"
Bedroom 2	4.67m x 2.89m	15' 4" x 9' 6"



The Palmer is a three-bedroom residence thoughtfully designed to meet the needs of the modern family. The well-appointed master bedroom exudes premium throughout, with bespoke fitted wardrobes and a high specification en suite.

## NO'S. 48 & 71\*





GROUND FLO	O R	
Living Room	5.46m x 3.63m	17' 11" × 11' 11"
Kitchen/Dining Area	4.88m x 3.06m	16' 0" × 10' 0"

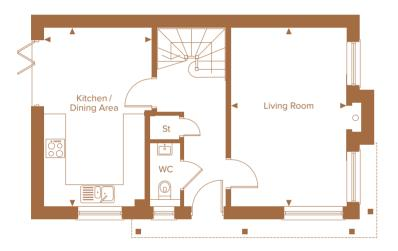
FIRST FLOOR	!	
Master Bedroom	4.05m x 3.15m	13' 3" x 10' 4"
Bedroom 2	4.66m x 3.19m	15' 3" x 10' 6"
Bedroom 3	3.68m x 2.17m	12' 1" x 7' 1"

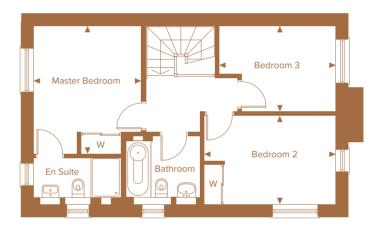
ST Store W Wardrobe ◀ Dimension arrow \*No. 71 is handed, No. 48 as drawn. Image shows No. 48.



Occupying a corner plot and displaying an eclectic mix of external treatments, The Lorimer is rich with appeal. The ground floor is flooded with natural light via glazed bi-fold doors to the kitchen/dining area and large dual aspect windows to the living room, promising a bright and airy atmosphere throughout.

## NO'S. 49 & 70\*





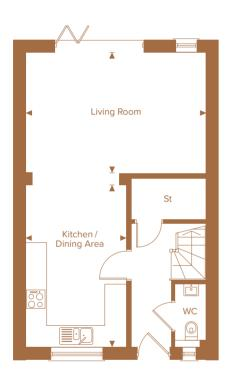
GROUND FLOOR		
Living Room	5.37m x 3.46m	17' 7" x 11' 4"
Kitchen/Dining Area	5.37m x 3.23m	17' 7" × 10' 7"

FIRST FLOOR	!	
Master Bedroom	3.86m x 3.24m	12' 8" x 10' 7"
Bedroom 2	3.98m x 2.68m	13' 1" x 8' 10"
Bedroom 3	3.51m x 2.58m	11' 6" x 8' 6"

ST Store W Wardrobe ◀ Dimension arrow \*No.70 is handed, No.49 as drawn. Image shows No.70.




Most of the ground floor of The Nash is dedicated to a large, bright, living space which includes the kitchen, dining and living areas. Glazed bi-fold doors to the rear of the property create a seamless transition into the garden, maximising the flow of natural light.



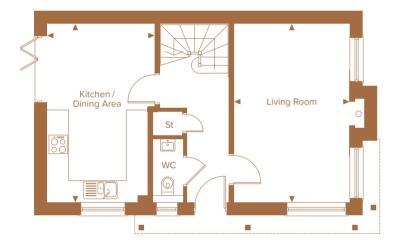


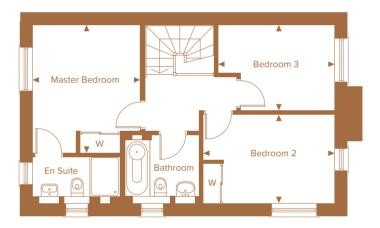
GROUND FLOOR		
Living Room	5.46m x 3.63m	17' 11" x 11' 11"
Kitchen/Dining Area	4.88m x 3.06m	16' 0" x 10' 0"

FIRST FLOOR	?	
Master Bedroom	4.05m x 3.15m	13' 3" x 10' 4"
Bedroom 2	4.66m x 3.19m	15' 3" x 10' 6"
Bedroom 3	3.68m x 2.17m	12' 1" x 7' 1"



Buff brick combines with contrasting slate roof tiles to create a striking three bedroom home. Internally, the layout accommodates a generous entrance hallway, a large living room and three spacious bedrooms.





GROUND FLO	O R	
Living Room	5.37m x 3.46m	17' 7" x 11' 4"
Kitchen/Dining Area	5 37m v 3 23m	17' 7" > 10' 7"

FIRST FLOOR		
Master Bedroom	3.86m x 3.24m	12' 8" x 10' 7"
Bedroom 2	3.98m x 2.68m	13' 1" x 8' 10"
Bedroom 3	3.51m x 2.58m	11' 6" x 8' 6"



Crisp white render complemented with slate blue detailing brickwork provides The Bennett with a striking contemporary façade. The upstairs accommodation benefits from a selection of premium features, most notably the master bedroom, showcasing an impressive vaulted ceiling and balcony.





GROUND FLOOR		
Kitchen/Dining/ Family Area	6.57m x 6.15m	21' 6" x 20' 2"
Living Room	4.28m x 3.96m	14' 0" x 13' 0"

FIRST FLOOR		
Master Bedroom	4.99m x 3.94m	16' 4" x 12' 11"
Bedroom 2	4.52m x 3.00m	14' 10" x 9' 10"
Bedroom 3	4.11m x 3.20m	13' 6" x 10' 6"
Bedroom 4	4.11m x 2.85m	13' 6" x 9' 4"



The Holden showcases the epitome of 'no-compromise living'. The stylish open-plan kitchen, dining and family area offers a versatile space for the day to day, whilst the separate living room provides a more intimate setting for cosy evenings in.





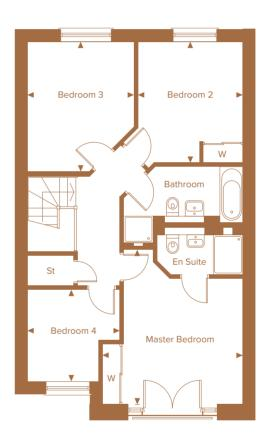
GROUND FLOOR		
Kitchen/Dining/ Family Area	6.57m x 6.15m	21' 6" x 20' 2"
Living Room	4.28m x 3.96m	14' 0" x 13' 0"

FIRST FLOOR		
Master Bedroom	4.99m x 3.94m	16' 4" x 12' 11"
Bedroom 2	4.52m x 3.00m	14' 10" x 9' 10"
Bedroom 3	4.11m x 3.20m	13' 6" x 10' 6"
Bedroom 4	4.11m x 2.85m	13' 6" x 9' 4"



Forming part of a distinctive street scene at Consilio, The Wolton stands as a proud detached residence, benefiting from a considered layout and spacious living areas. Upstairs, the inclusion of a Juliet balcony adds further intrigue to the well-appointed master bedroom suite.





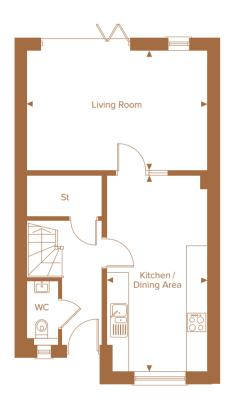
GROUND FLOOR		
Kitchen/Dining/ Family Area	6.49m x 3.89m	21' 4" x 12' 9"
Living Room	4.94m x 4.24m	16' 3" x 13' 11"

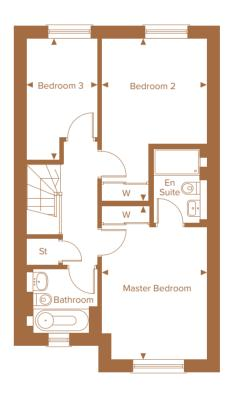
FIRST FLOOR		
Master Bedroom	4.64m x 4.24m	15' 3" x 13' 11"
Bedroom 2	3.64m x 3.17m	11' 11" x 10' 5"
Bedroom 3	3.90m x 3.22m	12' 9" x 10' 7"
Bedroom 4	2.79m x 2.77m	9' 2" x 9' 1"



Coupled by design, The Clarke demonstrates a pleasing symmetry with its semi-detached counterpart. With a living room extending the width of the house, bi-fold doors allow the rear garden to become an extension of the living area, ideal for entertaining or dining al fresco.

## NO'S. 66\* & 67





GROUND FLOOR		
Kitchen/Dining Area	5.89m x 3.03m	19' 4" x 9' 11"
Living Room	5.43m x 3.60m	17' 10" × 11' 10"

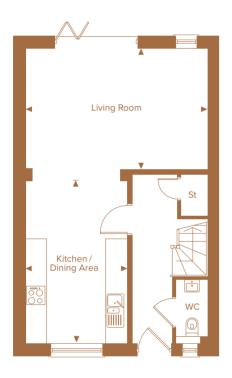
FIRST FLOOR		
Master Bedroom	4.61m x 3.17m	15' 2" x 10' 5"
Bedroom 2	4.88m x 3.15m	16' 0" x 10' 4"
Bedroom 3	3.65m x 2.17m	11' 12" x 7' 1"

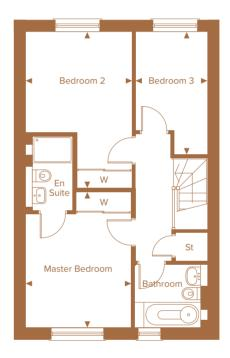
ST Store W Wardrobe ◀ Dimension arrow \*No. 66 is handed, No. 67 as drawn. Image shows No's. 66 & 67.



The Cartwright represents the ideal of modern day open plan living. The seamless transition from the kitchen / dining area through to the generous living room ensures internal space is maximised, allowing for a lifestyle without compromise.

## NO'S. 87\* & 90





GROUND FLOOR		
Living Room	5.46m x 3.63m	17' 11" x 11' 11"
Kitchen/Dining Area	4.88m x 3.06m	16' 0" x 10' 0"

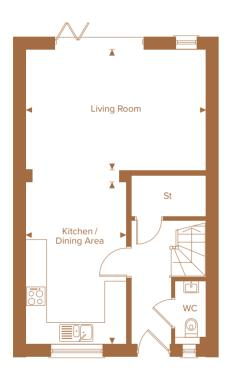
FIRST FLOOR	!	
Master Bedroom	4.05m x 3.15m	13' 3" x 10' 4"
Bedroom 2	4.67m x 3.19m	15' 4" x 10' 6"
Bedroom 3	3.68m x 2.17m	12' 1" x 7' 1"

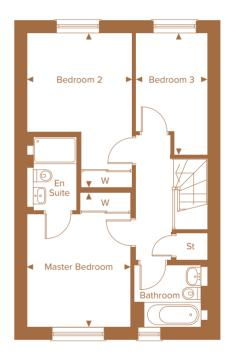
ST Store W Wardrobe ◀ Dimension arrow \*No. 87 is handed, No. 90 as drawn. Image shows No. 87.



Presenting a tasteful blend of rustic red brick and stylish slate, The Fairlie is not short of intrigue. Glazed bi-fold doors to the rear of the property create a seamless transition into the garden, maximising the flow of natural light.

## NO'S. 88 & 89\*





GROUND FLOOR		
Living Room	5.46m x 3.63m	17' 11" × 11' 11"
Kitchen/Dining Area	4.88m x 3.06m	16' 0" × 10' 0"

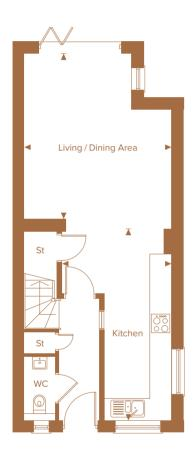
FIRST FLOOR		
Master Bedroom	4.05m x 3.15m	13' 3" x 10' 4"
Bedroom 2	4.66m x 3.19m	15' 3" x 10' 6"
Bedroom 3	3.68m x 2.17m	12' 1" x 7' 1"

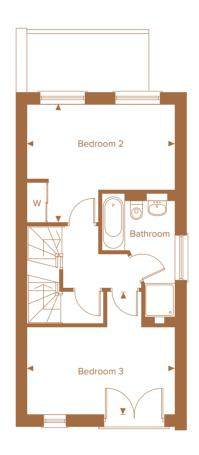
ST Store W Wardrobe ◀ Dimension arrow \*No. 89 is handed, No. 88 as drawn.
Image shows No. 88.



With accommodation spread across three floors, The Nicholson is a spacious three-bedroom townhouse that plays host to a variety of premium features; in particular, the private balcony to the top floor master bedroom suite and further Juliet balcony with glazed French doors to bedroom 3.

## NO'S. 93\* & 94







GROUND FLOOR			
Kitchen	5.65m x 3.29m	18' 7" x 10' 9"	
Living/Dining Area	4.97m x 4.42m	16' 4" x 14' 6"	

FIRST FLOOR		
Bedroom 2	4.42m x 3.55m	14' 6" x 11' 8"
Bedroom 3	4.42m x 3.69m	14' 6" x 12' 1"

	Balcony	
SECOND	FLOOR	

4.86m x 4.42m

15' 11" x 14' 6"

Master Bedroom

ST Store W Wardrobe ◀ Dimension arrow \*No. 93 is handed, No.94 as drawn.
Image shows No's. 93 & 94.

# AERIAL VIEW OF STRATFORD-UPON-AVON







## Living at Consilio, you will never be short of inspiration for ways to spend your day.

Shopping in and around town covers all the bases from national brands to independent businesses. Street market fans have hundreds of stalls to browse, at Upmarket on the riverside, the twice a month farmers' market in Rother Street, as well as the craft, traditional and Christmas markets.

Anyone who loves antiques and vintage finds will be well rewarded by a short trip out of town, to emporia like Bonds in Dodwell, or The Barn in Long Marston.


Stratford-upon-Avon has delights and surprises for all ages. One example is The Stratford Butterfly Farm, recreating a tropical rainforest paradise where these fragile winged creatures can flourish – entrancing for adults and children alike.

This is a town of annual festivals, when people gather outdoors for celebrations of poetry, music, literature and food. All year round, there are parks and gardens to enjoy. The Recreation Ground hosts the Stratford Marathon and The Regatta; and you can take tranquil riverside walks in Avon Bank Gardens. Bancroft Gardens is a town centre oasis, next to the Royal Shakespeare Theatre, offering broad lawns, gardens, and Shakespearean statues, against the backdrop of the river.


Evenings come alive with an exciting range of restaurants, pubs, bars and live entertainment to choose from. Some can be found in the historic buildings that give Stratford-upon-Avon its unique charm, such as The Garrick Inn, a building that dates back to the 1400s.

The Vintner café-bar and The Townhouse gastropub both have premises hundreds of years old. The Cox's Yard, in a former timber yard on the river Avon, combines comfort food dining, a pantry and a pub with comprehensive drinks list. Over at the Royal Shakespeare Theatre, you can enjoy food, cocktails and river views in The Rooftop Restaurant.

The Opposition – known locally as 'The Oppo' – is a longstanding favourite, especially for its pre and post theatre suppers, while Salt is the first restaurant in town to earn a Michelin star. It is also a cookery school, where home chefs can learn a few secrets from the experts.







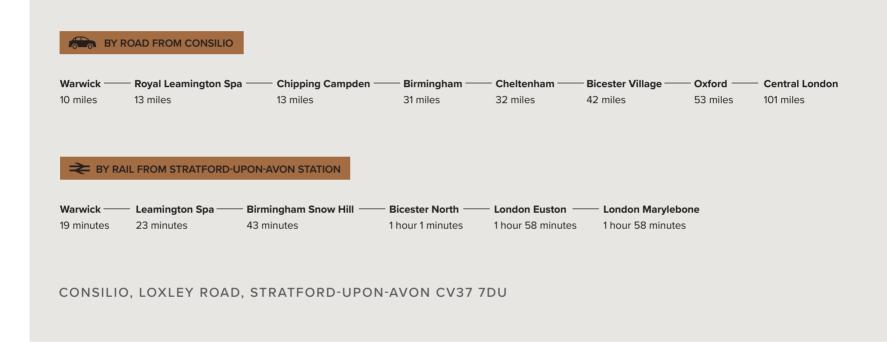
As you would expect, Stratford-upon-Avon is a town where the performing arts take centre stage. The Royal Shakespeare Theatre and The Swan are home to the RSC, producing mainly, but not exclusively, works from the Shakespeare canon. The Other Place is also part of the RSC complex and is where you can hear live jazz, spoken word and open mic performances, and experience drama from new writers. Stratford Play House also contributes to local cultural life with comedy, live music and talks.

Ш

IIII:

THE ROYAL SHAKESPEARE THEATRE

## STAY CONNECTED



## **CONTACT US**

For further information about Consilio or to learn about the difference that The Bespoke Collection by Spitfire Homes can bring you, visit our website or contact us.

consilio@spitfirehomes.co.uk | spitfirehomes.co.uk | 01789 632 255



Computer generated images are for indicative purposes only. This information is for guidance only. These particulars should not be relied upon as accurately describing any of the specific matters described by any order under Property Misdescriptions Act 1991. Although every care has been taken to ensure that this information is correct, contents do not constitute a contract, part of a contract or warranty. All quoted times and distances are approximate only. All computer generated imagery and photography is indicative only and typical of the Spitfire product. The site plan and floor plans to scale but dimensions should not be relied upon for flooring or furniture placement. Furniture is not included. Dimensions are approximate and should allow for a tolerance of +/- 50mm. Planting installed in line with approved planning landscape layout. All details are correct at time of going to press. Designed and produced by Avatar Creative.



## SPITFIRE HOMES BESPOKE COLLECTION